

# Solenoid valve 3/2 way N.C. Direct acting - NSF Certified

31AP2A1*R*15-13T0 ÷ 31AP2A1R30-13T0

## PRESENTATION:

Direct acting S.V. for interception of fluids compatible with the construction materials.

Minimum operational pressure is not required.

The materials used and the tests carried out ensure maximum reliability and duration.

USE: Vending

PIPES: G 1/4

COIL: 8W - Ø 13

BDA - BSA 155°C (class F) BDV 180°C (class H)

COIL HOUSING AND COIL FORMER MATERIAL ARE MADE BY 100% VIRGIN MATERIAL.

Ambient temperature:

See coils catalogue page for its compatibility.



Gaskets	Temperature		Medium
<b>R</b> =RUBY	- 40°C	+ 180°C	Water, air, steam







Max allowable pressure (PS) 16 bar - According to EN 60730-2-8 - Factor of safety for domestic applications equal to 5 times PS

<b>Pipe</b> ISO 228/1		Max viscosity		Ø	Kv	Power	Pressure		
	Code						min	min M.O.P.D	
		cSt	°E	mm	l/mn	watt	bar	AC bar	DC bar
G 1/4	31AP2A1 <b>R</b> 15-13T0	12	~ 2	1,5*	1,1	8		15	15
	31AP2A1 <b>R</b> 20-13T0	37	~ 5	2*	1,8		0	10	10
	31AP2A1 <b>R</b> 25-13T0	53	~ 7	2,5*	2,5			6	6
	31AP2A1 <b>R</b> 30-13T0			3*	3,4			5	5

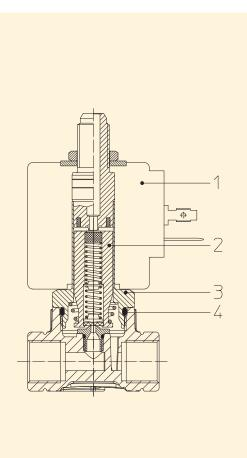
Max allowable pressure (PS) 25 bar - Safety factor for industrial application equal to 3 times PS

<b>Pipe</b> ISO 228/1		Max viscosity		Ø	Kv	Power	Pressure		
	Code						min	min M.O.P.D	
		cSt	°E	mm	l/mn	watt	bar	AC bar	DC bar
G 1/4	31AP2A1 <b>R</b> 15-13T0	12	~ 2	1,5*	1,1			15	15
	31AP2A1 <b>R</b> 20-13T0	37	~ 5	2* 1,8 8	0	10	10		
	31AP2A1 <b>R</b> 25-13T0	53	~ 7	2,5*	2,5			6	6
	31AP2A1 <b>R</b> 30-13T0			3*	3,4			5	5

#### Note

The "ODE" reserves the right to carry out technical and aesthetic modifications without prior notification.

<sup>\* 3</sup>rd way exhaust= Ø 2,5 mm | Max torque for fittings 1,5 Nm, coil nut assembly 2 Nm, armature tube 3 Nm | Evaluate tightening torque for tapered fittings | Use the seal fittings compatible with the material of the body | Available with coil Ex nA | The use of rigid sealings usually implies a slight leakage, limited within 2 cc/min at the pressure of 1 bar | For application with steam, please consult our Technical Service | Available on request and with minimum quantities.



# MATERIALS:

**Body** PPS

Armature tube Stainless steel AISI series 300
Fixed core Stainless steel AISI series 400
Plunger Stainless steel AISI series 400

Phase displacement ring Gold plated copper

Spring Stainless steel AISI series 300

Seal Standard: V=FKM

On request: B=NBR E=EPDM

Orifice: Insert slot PPS

On request:

**Connector** Pg 9 or Pg 11 **Connector conformity** ISO 4400

## **FEATURES:**

Electrical conformity IEC 335

Protection degree IP 65 EN 60529 (DIN 40050)

with coil fitted by connector.

## SPARE PARTS:

1. Coil:

See coils list

2. Complete plunger:

Code R453258/RVX

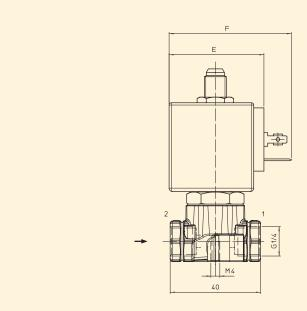
3. Complete armature tube:

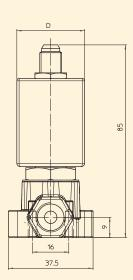
Code R451830/D

4. Gasket O-Ring:

Code R990000/VX

# **DIMENSIONS:**





COIL TYPE	PO	WER ABSO	DIMENSIONS			
	W Hold VA ~		Inrush VA ~	D mm	E mm	F mm
В	8	14,5	25	30	42	54