21AP5K1V15-T0 ÷ 21AP5K1V30-T0

PRESENTATION:

Direct acting S.V. for interception of fluids compatible with the construction materials.

Minimum operational pressure is not required.

The materials used and the tests carried out ensure maximum reliability and duration.

USE: Vending

PIPES: Push-in Ø 4

COIL: 8W - Ø 13

BDA - BSA 155°C (class F) BDV 180°C (class H)

12W - Ø 13 UDA 155°C (class F) UDV 180°C (class H)

COIL HOUSING AND COIL FORMER MATERIAL ARE MADE BY 100% VIRGIN MATERIAL.

Ambient temperature:

See coils catalogue page for its compatibility.

Gaskets	Temperature		Medium
V =FKM (fluoroelastomer)	- 10°C	+140°C	Air, water,,steam









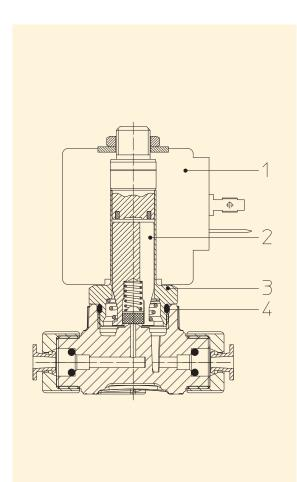
Max allowable pressure (PS) 16 bar - According to EN 60730-2-8 - Factor of safety for domestic applications equal to 5 times PS

Pipe	Code	Max viscosity		Ø	Kv	Power	Pressure		
					l Kv		min	M.O.P.D.	
		cSt	°E	mm	l/mn	watt	bar	AC bar	DC bar
P.I. Ø 4	21AP5K1 V 15-T0	12	~ 2	1,5	1,1	8 0		16	16
	21AP5K1 V 20-T0	37	~ 5	2	1,8				
	21AP5K1 V 25-T0 21AP5K1 V 30-T0	- 53	~ 7	2,5	2,5		14	9	
						12	-	16	16
				3	3,4	8		10	6
						12		16	16

Note

Max torque coil nut assembly 2 Nm, armature tube 3 Nm | For tubes: PA and PTFE | Verify tubes for pressure characteristics and operating temperatures | Available with coil Ex nA | For application with steam, please consult our Technical Service | Available on request and with minimum quantities.

The "ODE" reserves the right to carry out technical and aesthetic modifications without prior notification.



MATERIALS:

Body PPS

Armature tube Stainless steel AISI series 300
Fixed core Stainless steel AISI series 400
Plunger Stainless steel AISI series 400

Phase displacement ring Gold plated copper

Spring Stainless steel AISI series 300

Seal V=FKM
Orifice PPS
OR Pipe EPDM

On request:

Connector Pg 9 or Pg 11 **Connector conformity** ISO 4400

FEATURES:

Electrical conformity IEC 335

Protection degree IP 65 EN 60529 (DIN 40050) with coil fitted by connector.

SPARE PARTS:

1. Coil:

See coils list

2. Complete plunger:

Code R450886/VX

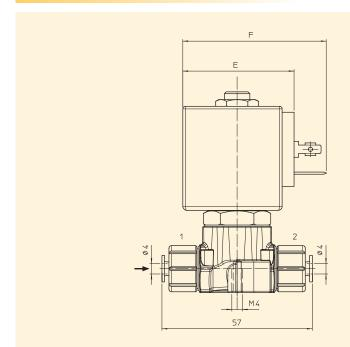
3. Complete armature tube:

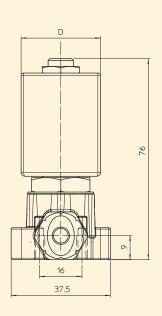
Code R450603/D

4. Gasket O-Ring:

Code R990000/VX

DIMENSIONS:





COIL TYPE	PO	WER ABSO	DIMENSIONS			
	W ===	Hold VA ~	Inrush VA ~	D mm	E mm	F mm
В	8	14,5	25	30	42	54
U	12	23	35	36	48	60