

#### :PRESENTATION:

Solenoid valve designed for a fluid output proportional to voltage change.

Minimum operational pressure is not required.

Mounting in any position.

Material used and tests carried out ensure reliability and long life time.

#### TECHNICAL FEATURES:

Max. allowable pressure (PS) 40 bar

Ambient temperature:

See coils catalogue page for its compatibility.

Proportional response features:

Hysteresis < 5% Repeatability < 3% Sensitivity < 2%

Tensions range: 0-24 VDC

24 VDC impulse range modulation (600 ÷ 800 Hz), (see general information:proportional S.V. operation).

These solenoid valves are not suitable for stagnating fluids, or for fluids that being subject to evaporation may deposit solid, calcareous or similar residues.



COILS: 8W - Ø 13

BDA - BSA 155°C (class F) BDV 180°C (class H) 12W - Ø 13

UDA 155°C (class F)





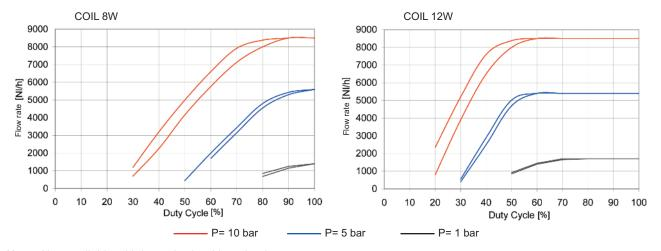


### COIL HOUSING AND COIL FORMER MATERIAL ARE MADE BY 100% VIRGIN MATERIAL.

Gaskets	Temperature		Medium			
<b>V</b> =FKM (fluoroelastomer)	- 10°C	+140°C	Water, inert gas, mineral oils (3°E), gasoline			

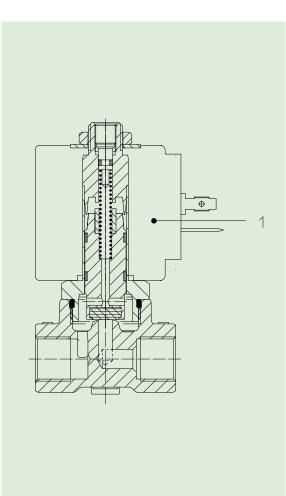
Pipe ISO 228/1		Maxxi	ooooitu	ø	Kv	Power	Pressure		
	Code	Max viscosity			, KV	Power	min	M.O.P.D.	
		cSt	°E	mm	l/mn	watt	bar	AC bar	DC bar
G 1/4	21A2KC <b>V</b> 15-10	21	~ 3	1,5	1,4	8	0	-	10
						12			

#### SOLENOID VALVE CALIBRATED AT 10 bar - Flow rate in air



Note Also available with brass body without lead.

The "ODE" reserves the right to carry out technical and aesthetic modifications without prior notification.



## MATERIALS:

**Body** 

**Armature tube Fixed core Plunger Spring** 

Ring guide

**Orifice: Insert slot** 

Seal Gasket

V=FKM V=FKM

On request:

Connector **Connector conformity** 

FEATURES:

**Electrical conformity** 

**Protection degree** 

Pg 9 or Pg 11 ISO 4400

IEC 335

**PTFE** 

IP 65 EN 60529 (DIN 40050) with coil fitted by connector.

Brass - UNI EN 12165 CW617N

Stainless steel AISI series 300

Stainless steel AISI series 400

Stainless steel AISI series 400

Stainless steel AISI series 300

Stainless steel AISI series 300

# SPARE PART:

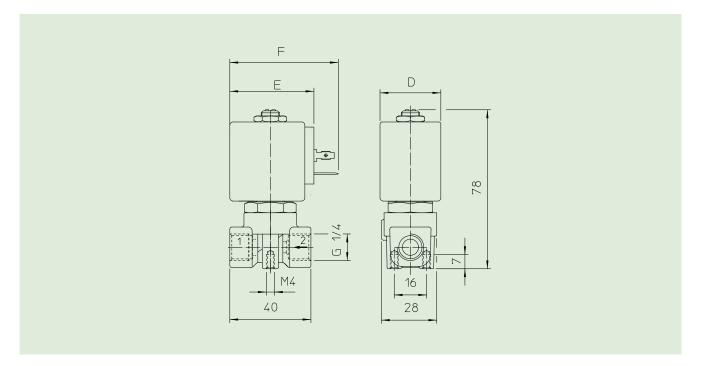
#### 1. Coil:

See coils list

## KIT:

KT130KC**V**55-I

# **DIMENSIONS:**



COIL TYPE	POWER ABSORPTION	DIMENSIONS			
	W 	D mm	E mm	F mm	
В	8	30	42	54	
U	12	36	48	60	