

PRESENTATION:

Direct acting S.V. for interception of fluids compatible with the construction materials.

Minimum operational pressure is not required.

The materials used and the tests carried out ensure maximum reliability and duration.

USE: Vending

PIPES: G 1/4

COIL: 8W - Ø 13

BDA - BSA 155°C (class F) BDV 180°C (class H)

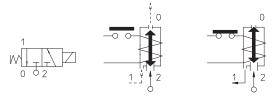
COIL HOUSING AND COIL FORMER MATERIAL ARE MADE BY 100% VIRGIN MATERIAL.

Ambient temperature:

See coils catalogue page for its compatibility.



Gaskets	Tempe	erature	Medium		
V =FKM (fluoroelastomer)	- 10°C	+140°C	Water, air, steam		



Max allowable pressure (PS) 16 bar - According to EN 60730-2-8 - Factor of safety for domestic applications equal to 5 times PS

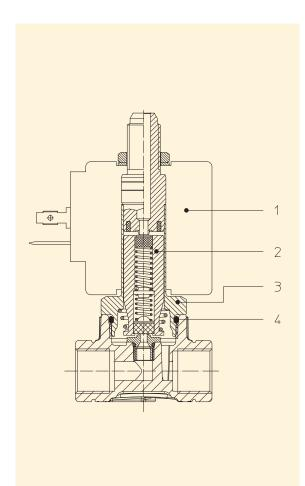
Pipe ISO 228/1	Di-	Code	Max viscosity		Ø	Kv	Power	Pressure		
								min	M.O.P.D	
	100 220/1		cSt	°E	mm	l/mn	watt	bar	AC bar	DC bar
	G 1/4	31AP2A1 V 20-RPT0	37	~ 5	2*	1,8	8	0	10	10



Note

The "ODE" reserves the right to carry out technical and aesthetic modifications without prior notification.

^{* 3}rd way exhaust= Ø 2,5 mm | Max torque for fittings 1,5 Nm, coil nut assembly 2 Nm, armature tube 3 Nm | Evaluate tightening torque for tapered fittings | Use the seal fittings compatible with the material of the body | For application with steam, please consult our Technical Service | Available on request and with minimum quantities.



MATERIALS:

PPS **Body**

Armature tube Stainless steel AISI series 300 Stainless steel AISI series 400 Fixed core **Plunger** Stainless steel AISI series 400

Phase displacement ring Gold plated copper

Stainless steel AISI series 300 **Spring** Seal

V=FKM

Orifice: Insert slot Stainless steel AISI series 300

On request:

Connector Pg 9 or Pg 11 **Connector conformity** ISO 4400

FEATURES:

Electrical conformity IEC 335

Protection degree IP 65 EN 60529 (DIN 40050)

with coil fitted by connector.

SPARE PARTS:

1. Coil:

See coils list

2. Complete plunger:

Code R453269/VX

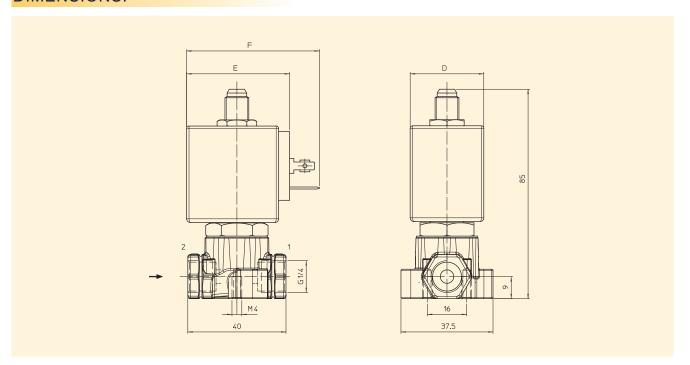
3. Complete armature tube:

Code R451830/D

4. Gasket O-Ring:

Code R990000/VX

DIMENSIONS:



COIL	PO	WER ABSO	DIMENSIONS			
TYPE	W ===	Hold VA ~	Inrush VA ~	D mm	E mm	F mm
В	8	14,5	25	30	42	54